# ALU CLAMP 101-V2

#### **General:**

Convenient to fix all small lights . Tightly locked pipe make it very safe. Aluminum 6061-T6 high strength structural aluminum extrusion mount with M10 bolt and wing nut.

### **Specifications:**

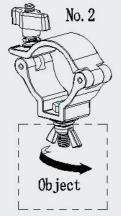
Material: Al 6061-T6 Width: 30mm Tube Diameters: ø48—51mm Safe working load : 75kgs Unit weight: 0.230kg

## **Installation Method:**

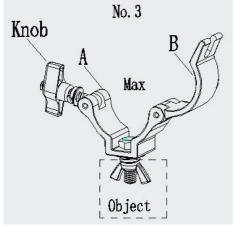
① Open the package, Loosen the wing nut according to the direction of arrow on the picture No1;



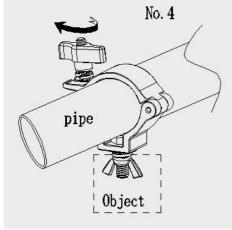
(2) Connected to the target product (Object), then tighten the wing nut.



③ Loosen the knob according to the direction of arrow on the picture No3,make Max opening angle between A and B



④ Fix the coupler on the pipe, be sure to tighten the knob



#### Warning:

- 1. The operator instruction shall be read before the use of the product;
- 2. Please call the professional to install the product.
- 3. If safety problems found existing in the product, must not be installed and contact with suppliers;
- 4. Do not allow children to play in the working area during assembly and adjustments;

## BEGLEC NV 't Hofveld 2c, 1702 Groot-Bijgaarden, Belgium



WWW.BRITEQ-LIGHTING.COM